

MONTREAL, CANADA WWW.WETSTYLE.COM



WETIMAR BIOTM































INDEX

- COMPLIMENTS -





WETSTYLE

Company profile p. 7
Design & Craftsmanship p. 13
Projects p. 29
Samples p. 260

SPECIFICATIONS

Specification sheets and CAD drawings for all models are available online at: www.wetstyle.com

PRODUCT FEATURES KEY

BATHTUB

BR Wood bridge included, oak wenge shade standard

OD Plug & Bathe™ integrated overflow and drain included: polished chrome, brushed nickel, satin brass, matte black, matte grey,

white, or no trim

Dual finish available

SINK

O/F Optional overflow available: polished chrome, brushed nickel, matte black, satin brass or no trim
Holes Optional pre-drilled faucet holes: 1 hole/drain for mono faucet or 3 holes/drain for 8" c/c faucet

BR Wood bridge included, oak wenge shade standard Float Compatible with the floating sink bracket system

The bathtub and sink features are written underneath each product's picture

THE PUREST FORM OF LUXURY™

With over 30 years of experience manufacturing products for the modern bathroom, WETSTYLE is shaped by a passion for design and superior quality supported by unrelenting attention to detail. Through a marriage of original design, exceptional craftsmanship and superior materials, WETSTYLE focuses on manufacturing soaking bathtubs, sinks and furniture for the contemporary bathroom environment.

















DESIGN

Craftsmanship

Designers

Honors

Advanced features

Eco-friendly

WETMAR BIO



CRAFTSMANSHIP

Bold design, superior materials and a unique manufacturing process distinguishes WETSTYLE. Reminiscent of European workshops of a long-gone era, each product is made-to-order in Montreal, Canada, and every design is an original artisanal labor of love benefiting from meticulous attention to detail.

THE SIGNATURE WETSTYLE WOOD BRIDGE: BEFORE AND AFTER

The wood bridge provided with most WETSTYLE bathtubs and certain lavatories starts off as a rough piece of oak or walnut hardwood. First, it is cut to size and the grooves are machined. It then undergoes several steps of sanding, the last one done by hand to ensure a flawless surface. Finally, the bridge is stained to the desired color - if applicable - and treated with several coats of marine-grade sealant.







Joël DUPRAS


Furniture designer Born in 1980

Collections: Tulip, Déco, M and FRAME

Joël Dupras studied graphic design before joining Visu, a family business manufacturer of up-market furniture. He designs furniture lines for the bedroom, the dining room and the living room. He also developed a comprehensive expertise in designing home modular storage elements. His furniture collections are sold in over 200 stores in North America.

In 2008, Joël Dupras founded the firm Joël Dupras Designer (JDD) and created Como, a complete array of bedroom furniture for lifestyle hotels manufactured by Foliot Furniture. Como is an all-in-one ensemble comprised of a secretary, a mini bar, an audio-video entertainment center and a bed with an interchangeable headboard. It generated strong interest at the professional Hospitality Design show in Las Vegas.

Joël Dupras is wholly focused on simple shapes, balanced proportions and functionality. His minimalist approach—far from being cold—provides visual and tactile pleasures.





Patrick MESSIER

Industrial designer Born in 1974

Collections:
Be and Couture



Pierre BÉLANGER

Lead Designer / Art Director

Born in 1969

Collections: Bauhaus, C, C2, Déco and Mood


President of the Association of Canadian Industrial Designers from 2008 to 2010, Patrick Messier started his career at Michel Dallaire Designers. From 1996 to 2002, he contributed to various projects involving medical equipment, aircraft interiors, furniture, electronic materials and utilitarian objects. In 1999, he founded Messier Designers and in 2002 he expanded his activities to include product development strategy and graphic communication.

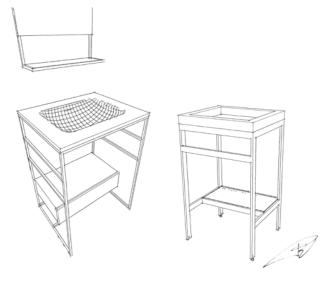
Since 2003, he has participated in numerous fairs and shows in Canada and abroad—New York, Washington, Tokyo, London and Paris, among others. He was also awarded several prizes, including the Gold Award of the 2004 Toronto IIDEX/Neocon for Kingsey, an innovative urban bench produced by Plastiques Cascades, and the 2006 Best of Canada for Mamma, a rocking chair whose sensuous curves conquered the international press, including the austere Wall Street Journal. It should be noted that these two creations are part of the permanent collection of Musée National des beaux-arts du Québec.

Patrick Messier's approach focuses on what he calls "controlling the pheromones of aesthetics", i.e. creating objects with an allure so powerful as to trigger an irrepressible desire to possess them.

For more than 30 years, Pierre Bélanger has been a guiding light of contemporary design for architects, designers and manufacturers who have gravitated to his innovative style of graphic simplicity and relevance. Backed by strong analytical skills and insatiable curiosity, Pierre has been infusing his experience into the unique designs of WETSTYLE since 2005 and for the past two years as one of the company's lead product designers, incorporating the latest design technologies and trends into a portfolio of truly innovative products.

After earning a diploma in architectural technology in 1989, Pierre began his career with Daoust Lestage, a prestigious architecture and urban design firm where he served as project manager and art director. In 1998, he founded L'Atelier Image-In before merging with Juliette Communication in 2005 to form volume2, where he has applied his design skills to the production of more than thirty corporate brand images for design and architectural firms. He was also the co-founder of the v2com newswire in 2008. Member of the Fondation CLU (2004-2010) and the Société des designers graphiques du Québec (SDGQ) since 2005, Pierre Bélanger has been a certified graphic designer (DGA) since 2012. That same year, he served as a jury member in the selection process of the Lorne C. Perry Award. Pierre's insight and expertise also earned him a "guru" invitation to the fifth edition of the 13 Gurus + Me event (2010).







HONORS

Earning its standing as a design leader in the field, WETSTYLE has been the recipient of industry awards and international recognition for product excellence.

From the breathtaking, seashell-inspired design of the Couture bathtub to the modular M Collection and the innovative Round Platter accessory, the long list of accolades touches on all spheres of the company's product offerings.

Additionally, WETSTYLE's proprietary eco-friendly material, WETMAR BiOTM was recognized in the green innovation category as the industry's first recipe for soy and mineral stone used in the fabrication of composite bath fixtures.



















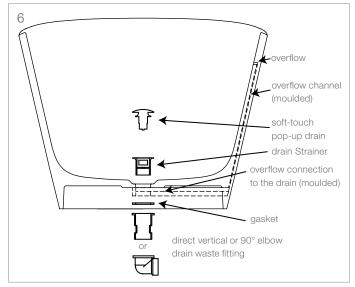












ADVANCED FEATURES

- 1 Slot Design Overflow
- 2 Integrated Overflow overflow is built into tub wall, providing a cleaner look and saving installation time and related costs
- 3" clearance underneath the bathtub for ease of access for plumbing connections
- 4 Oak wood bridge in wenge shade included; when applicable
- 5 Soft toe touch drain included
- 6 Plug & Bathe™ overflow and drain included
 - a Enables complete installation and serviceability of freestanding bathtubs with integrated overflow 100% from above
 - b Reduces installation time and overall cost of installation
 - c Increases installation possibilities and ease of serviceability



AN ECO - FRIENDLY CHOICE

WETSTYLE is staunchly green-minded in both its products and practices. WETSTYLE's low-energy footprint can be attributed to, among other things, the company's unique artisanal manufacturing process by which products are created almost entirely by hand from start to finish. WETSTYLE's products are hand-forged locally in Montreal, Canada, ensuring that fuel and transport costs are a fraction of volume-based manufacturers who outsource production to overseas factories. Woods used in WETSTYLE's furniture collections are harvested from renewable forestry, and the company's scrupulous efficiency in production enables a waste and scrap rate of less than 1%.

High-quality materials and timeless design ensure product longevity and durability, and ease of repair minimizes waste and energy consumption.



WETMAR BiO™

All WETSTYLE bathtubs, sinks and shower receptors are made of WETMAR BiO™. An industry first, WETMAR BiO™ is an eco-friendly thermo-insulating material made primarily from a mix of Mother Earth's natural ingredients – soy and mineral stone. WETSTYLE has pioneered a proprietary and code-compliant recipe that uses soy and vegetable extracts to replace the petrochemical-based resins in heavy use by the industry. In the spirit of Pure Design and Pure Craftsmanship, WETSTYLE is proud to offer the industry's purest and most environmentally friendly material.



Naturally stain-and bacteria-resistant and harder than acrylic, WETMAR BiO™ offers a non-slip surface, superior strength and increased heat insulation. Available in a True High Gloss™, Matte and Dual finishes and custom color finishes.















AWARDS





Winner 2015 Green Good Design Award *

* As awarded by The Chicago Athenaeum: Museum of Architecture and Design

PROJECTS

Hospitality
Residential
Commercial



PROJECTS

One Manhattan Square

East Village's Greatest Building (EVGB)

Ion City

W Philadelphia Hotel

Nexterra Leed Platinum House

Jacobson-Dukes Residence

Avia The Woodlands

Cardero by Bosa

Fogo Island Inn

Hernandez Residence

Le Germain Hotel

McNeil Residence

Miraval: The Villas

One Arts Plaza

Pur

Ritz-Carlton

Robertson Residence

Sax

Suncrest Residence

The Nolitan Hotel

Two Harbour Green

Three Harbour Green

W Hotel

Venice House

W Dallas Victory

XOCO - 325 West Broadway


443 Greenwich Street

88-90 Lex






PROJECTS — East Village's Greatest Building (EVGB)



















































































PROJECTS - References

ONE MANHATTAN SQUARE p. 32

Location: New York, New York, USA Photographer: Evan Joseph Category: Private Residence WETSTYLE Products:

BC 11 Bathtub - Cube Collection VC 60 Lavatory - Cube Collection VC 30 Lavatory - Cube Collection

EAST VILLAGE'S GREATEST BUILDING

(EVGB) p. 34

Location: New York, New York, USA Designer: McGinley Design Category: Luxury Condominiums

WETSTYLE Products: Custom sinks

ION CITY p.36

Location: Reykjavík, Iceland

Designer: Minarc Category: Boutique Hotel WETSTYLE Products:

BC 04 Bathtub - Cube Collection

VC 821U Lavatory

W PHILADELPHIA HOTEL p. 38

Location: Philadelphia, PA, USA Designer: Sharilyn Olson Rigdon Photographer: Eric Laignel

Category: Boutique Hotel/Private Residence

WETSTYLE Products: BOV 01-66 Bathtub - Ove Collection VC 60 Lavatory - Cube Collection VC 854U Lavatory - Cube Collection DFL 6632E - FEEL Collection

FOGO ISLAND INN p. 40

Location: Fogo Island, Newfoundland, Canada

Photographer: Alex Fradkin Category: Boutique Hotel WETSTYLE Products: BOV 01-66 Bathtub - Ove Collection

BC 11 Bathtub - Cube Collection VC 60 Lavatory - Cube Collection

HERNANDEZ RESIDENCE p. 42

Location: Los Angeles, California, USA

Architect: Chet Callahan Category: Private Residence Photographer: Art Gray WETSTYLE Products:

BC 08 Bathtub - Cube Collection VC 848-U Vessel Sink - Cube Collection

W HOTEL p. 44

Location: Montreal, Quebec, Canada Architects: Daoust Lestage Inc. /

Lemay & Associés

Category: 5-star design hotel / Boutique Hotel

WETSTYLE Products:

BC 03 Bathtub - Cube Collection BC 05 Bathtub - Cube Collection VC 24 Lavatory - Cube Collection

THE NOLITAN HOTEL p. 46

Location: New York, New York, USA Architect/Designer: Meyer Davis Studio Inc.

Category: Boutique Hotel WETSTYLE Product:

BOV 01-62 Bathtub - Ove Collection

CARDERO BY BOSA p. 48

Location: Vancouver, BC, Canada Architect: Henriquez Partners Designer: BYU Design

Category: Luxury Condominiums

WETSTYLE Products:

BC0906 - Bathtub - Cube Collection DC423001M - Shower - DC Collection

NEXTERRA LEED PLATINUM HOUSE

p. 50

Location: Toronto, Ontario, Canada Architect/Designer: LivingHomes Category: Private Residence WETSTYLE Products: BBE 01 Bathtub - Be Collection Furniture - M Collection BC 11 Bathtub - Cube Collection Furniture - C Collection

ROBERTSON RESIDENCE p. 52

Location: Houston, Texas, USA Designer: Christopher Robertson Category: Private Residence WETSTYLE Product:

BC 04 Bathtub - Cube Collection

XOCO - 325 WEST BRAODWAY p. 54

Location: New York, New York, USA

Developper: DDG

Category: Luxury Condominiums Photographer: Robert Granoff Additional photos courtesy of DDG - Photo Credit: Lauren Coleman

WETSTYLE Product:

BBE01 Bathtub - Be Collection

LE GERMAIN HOTEL p. 56

Location: Toronto, Ontario, Canada Architect/Designer: Lemay Michaud

Category: Boutique Hotel WETSTYLE Product:

BOV 01-66 Bathtub - Ove Collection

RITZ-CARLTON p. 60

Location: Montreal, Quebec, Canada Architects: Provencher Rov + Associés

Designer: PXDI

Category: Luxury Residences

WETSTYLE Product:

BBE 02 Bathtub - Be Collection

CNEIL RESIDENCE p. 62

Location: New York, New York, USA Architect: James Koster Architect, PLLC

Category: Private Residence

WETSTYLE Product:

BOV 01-66 Bathtub - Ove Collection

JACOBSON-DUKES RESIDENCE p. 64

Location: Manhattan Beach, California, USA

Designer: Homeowners Category: Private Residence Photographer: Misha Gravenor

WETSTYLE Product:

BOV 02 Bathtub - Ove Collection

ONE ARTS PLAZA p. 66

Location: Dallas, Texas, USA Architect: Morrison Seifert Murphy Category: Luxury Condominiums

WETSTYLE Products:

BC 01 Bathtub - Cube Collection BC 04 Bathtub - Cube Collection

443 GREENWICH STREET p. 68

Location: New York, New York, USA Architect/Designer: Cetra Ruddy

Category: Condominiums

Photographer: Max Touhey Photography

WETSTYLE Product:

BBE01 Bathtub - Be Collection

88-90 LEX p. 70

Location: New York, New York, USA

Design: Workshop/APD LLC

Developper: HFZ

Category: Luxury Condominiums

Photographer: Donna Dotan Photography

WETSTYLE Products: Furniture - Frame Collection Bathtubs - Cube Collection

SUNCREST RESIDENCE p. 72

Location: Orcas Island, Washington, USA

Architect: Heliotrope Architects Category: Private Residence WETSTYLE Products:

BC 04 Bathtub - Cube Collection VC 36 Lavatory - Cube Collection METMAD BIO

BAUHAUS

THE BAUHAUS COLLECTION

Lavatories



THE BAUHAUS COLLECTION

Design: Pierre Bélanger and WETSTYLE Design Lab

Keyword: Timeless

With clean lines and rounded corners, the Bauhaus Collection introduces a modern yet timeless new collection of counter-top sinks.

These sinks are specially designed to fit the Bauhaus Collection of vanities. They are available in sizes from 24 to 60 inches wide and come in Apollo White True High Gloss™ or Matte, Matte Black or Matte Grey finish.

Bauhaus counter-top sinks are handcrafted in WETMAR BiO™, a durable, easy-to-clean eco-material.

Made of







VBHXS 36

inch 36 x 22 x 3/4

mm 914 x 559 x 19





O/F Hole





VBHXS 48-C inch 48 x 22 x 3/4

mm 1219 x 559 x 19 O/F Hole



VBHXS 48

inch 48 x 22 x 3/4

mm 1219 x 559 x 19 O/F Holes





VBHXS 60

inch 60 x 22 x 3/4

mm 1524 x 559 x 19 O/F Holes



VBHXS 72

inch 72 x 22 x 3/4

mm 1825 x 559 x 19 O/F Holes



36 in. countertop in Matte Black VBHXS36-O-MB-MBL Wall-mounted vanity with legs in Matte Lacquer Black and Walnut Natural No Calico — EBHS36WML-L29W12



36 in. countertop in Matte Grey VBHXS36-O-MB-MGR
Wall-mounted vanity with legs in Matte Lacquer Stone Harbor Grey and Walnut Natural No Calico — EBHS36WML-L28W12

METMAD BIO

MOOD

THE MOOD COLLECTION

Bathtub



THE MOOD COLLECTION

Design: Pierre Bélanger and WETSTYLE Design Lab Keyword: Comfort

An invitation to dream... the Mood bathtub is based on a pair of offset ellipses resulting in a design that says fluidity and comfort. Its silhouette creates an air of relaxation in the bathroom.

In addition to its aesthetic qualities, Mood provides maximum comfort thanks to its reclining dual backs: a sitting position that is particularly conducive to reading, and a reclined option for pure relaxation. The elegant simplicity of the Mood blends seamlessly with both contemporary and traditional interiors, with its play of shapes creating a perfect balance between a well-anchored base and more refined curves. A thicker rim on one side adds to the originality of the design and also doubles as a storage shelf for body care products.

Mood is handcrafted in WETMAR ${\rm BiO^{TM}},$ a robust, non-slip, thermoinsulating eco-material.

Available in Apollo White True High Gloss $^{\text{TM}}$ or Matte, Matte Black or Matte Grey finish.

Made of







MOOD — Bathtubs



Mood provides a roomy interior. The asymmetrical back rest design offers a recline option for relaxation on one side and a comfortable sitting position on the opposite side.



BMD 01 inch $70 \times 32 \times 23 \%_{16}$ mm $1777 \times 813 \times 596$



OD

WETMAR BIO



THE LAB COLLECTION

Bathtubs Lavatories



THE LAB COLLECTION

Design: Pierre Bélanger and WETSTYLE Design Lab Keyword: Pragmatic

Freshness and purity epitomize the Lab collection, a carefully studied design that meets the needs of the modern bathroom while bringing a dynamic and sensual feel to any space.

Lab bathtubs feature finely bevelled details and subtle curves. They are also intentionally inclined for the comfort of those who enjoy reading and relaxing in the bath. Designed to meet various space requirements, the bathtubs come in freestanding or wall-adjacent versions. With the freestanding option, the bath becomes a focal point in the room, and with the wall-adjacent version, a reduced footprint saves space for maximum freedom. Its wide deck is convenient for storing personal care products without clutter.

The Lab collection has several washbasins to match a variety of layouts and tastes. Models include Lab Round sinks whose curves match the collection's bathtubs and Lab Square sinks that integrate seamlessly with Stellé pedestals to form a minimalist and space-saving set.

Lab is handcrafted from WETMAR BiO™, a robust, non-slip, heat-insulating eco-material. It is available in True High Gloss™, Matte Apollo White, Matte Black or Matte Grey finish.

Made of











BLB 01 inch 59 ½ x 31 ½ x 24 mm 1511 x 800 x 610



OD



BLB 0101

Optional Access Trap for faucet installation and maintenance. Can be ordered centered or off-centered

LAB — Bathtubs



BLB 02 inch 65 % x 30 x 24 mm 1673 x 762 x 610





BLB 03R inch 60 x 30 x 19 mm 1673 x 762 x 610

BLB0302

BLB0304

BLB0305 BLB03

OD



LAB — Drop-in lavatories



VLBRS 820 inch 19 % x 15 % x 1 % mm 502 x 400 x 38



VLBRS 24 inch 23 ¾ x 17 ¾ x 1 ½ mm 603 x 451 x 38

O/F Holes

LAB — Drop-in lavatories







VLBQS 18 inch 11 ¾ x 17 ¾ x 1 ½ mm 298 x 451 x 38

O/F Holes



VLBQS 816 inch 15 % x 15 % x 1 1% mm 400 x 400 x 38



VLBQS 16 inch 15 ¾ x 15 ¾ x 1 ½ mm 400 x 400 x 38

O/F Holes



VLBQS 24 inch 23 ¾ x 15 ¾ x 1 ½ mm 603 x 400 x 38


O/F Holes

METMAD BIO



THE FEEL COLLECTION

Textured Shower Bases



THE FEEL COLLECTION

Design: WETSTYLE Design Lab

Keyword: Sensation

Created from an innovative, high-density composite material that evokes the appearance of natural stone, the Feel collection emphasizes tactile pleasures underfoot. The uniquely pleasing texture of this line of showers comes from a manufacturing process that creates the appearance of slate and concrete in high definition.

These streamlined bases are suitable for all bathroom types as they can be cut at the factory or even by the installer directly on site; a major asset when adapting to non-standard dimensions and specific configurations, such as bypassing a column.

The matte finish paired with Feel's clean, sleek look awakens the senses and heightens the experience of relaxation and rejuvenation in the shower. The collection is available in neutral shades of white, gray and black.

100% tailor-made. Your shower your way.

From the dimensions to the hue, to drain grid and texture, Feel Shower Bases can be completely customized for medium and large projects. The product design can be adapted to your sense of style and aesthetics, making it one of a kind. It is even possible to print an image directly on the base. Contact the sales team for more details.

Made of












Feel shower bases can be cut on-site to fit non-standard dimensions, angled walls or to bypass a column. If only straight cuts are required, the bases can be ordered pre-cut from the factory. Model shown: DFL 6036O in Black Slate

CUTTING OPTIONS

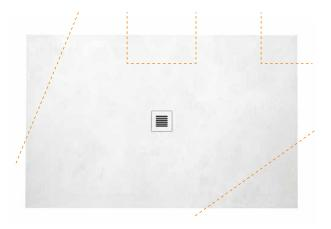
At factory:

done at WETSTYLE's factory, the shower base can be cut to your specified size



At jobsite:

using a diamond blade, the shower bases can easily be cut by the contractor to ensure it fits the specificities of the space... almost endless possibilities





WHY NOT FEEL IT?



REALISTIC TEXTURES

Made from composite stone using a unique moulding process that can replicate textures with incredible realism



ANTI-SLIP

The textures provide high anti-slip properties to the shower bases, combining function with aesthetics



STONE-LIKE STRENGTH

The high density of the material provides a stone-like strength to the shower bases





Antibacterial treatment certified by ISO-NPG-H (high avoidance of hydrolysis) prevents corrosion of the material



Easy to clean, no grout lines where soap scum can accumulate, simply use a mild and neutral cleaning agent



Repairable: scratches and dents can easily be repaired using a repair kit


MASS COLORATION

The material bears the same color throughout



MATCHING DRAIN COVER

The supplied drain cover matches the shower base's color and texture, for a unified look



INSTALLATION

- Quick install: save on installation time and costs versus a custom tiles-in shower tray
- One piece for reduced risk of water leaks: no seams, no joints, no grout
- No floor waterproof membrane, no hot mopping, no slope construction required
- Designed to work with standard drain rough-in
- Deck wide enough to support glass walls or rolling/swinging doors


INSTALLATION OPTIONS

Above-floor





TEXTURES AND COLORS



CUT-TO-SIZE TO FIT YOUR SPACE

The Feel shower bases can be cut to fit odd-size bathrooms or, for example, to work around a corner beam. Bathrooms that used to necessitate a tiled-in shower tray can now benefit from pre-cast shower bases.

FOR PROJECTS

Full customization:

is possible for 10+ unit projects: choose you color, texture and size. For color match, provide a colors code or sample.

WETMAR BIO T



THE TULIP COLLECTION

Bathtub

Vessel sink



THE TULIP COLLECTION

Design: Joël Dupras and WETSTYLE Design Lab Keyword: Freshness

The highly archetypal TULIP bathtub carries a classic form into the second millennium, keeping the best of both worlds.

This journey celebrates the sensuality of spring as the first blooms burst forth from the ground, their silky petals unfurling into delicately curved tips.

Organic in inspiration, the flawlessly smooth volume shoots up into two distinct angles at each end, one rising slightly above. Opening like a tulip, an exquisite curve crowns the tub, inviting the body to become one with the form.

In True High $Gloss^{TM}$, Matte and Dual finishes, the TULIP lets bathers luxuriate in a celebration of nature.

Made of



Tulip — Vessel sink



VTP 821A inch 20 15/16 x 15 1/8 x 4 ½/6 mm 532 x 384 x 114/153

Tulip — Bathtub



BTP 01 inch 64.8125 x 34 x 20/25 mm 1646 x 863 x 509/635

BTP 01-L BTP 01-R

OD DUAL

WETMAR BIO T

COUTURE

THE COUTURE COLLECTION

Bathtub

Vessel sink



THE COUTURE COLLECTION

Design: Patrick Messier Keyword: Refinement

Dipping one's foot into this tub is like slipping into the folds of haute couture design. The COUTURE collection induces the bather to immerse willingly in a graceful design dedicated entirely to sensual pleasure.

The bathtub and vessel sink draw their inspiration from the fluted perfection of the seashells that dot the ocean floor. The shape, a splendidly smooth interior and a gently faceted exterior, is modernity made material. In this delicate origami, the comfort of the seated position is rivalled only by that of the more pronounced slope.

The innovative spirit of this asymmetrical concept rests on classic foundations that will ensure its timelessness.

Available in True High Gloss™, Matte and Dual finishes

Limited edition: 2,000 units to be produced.

Made of



Awards





* As awarded by The Chicago Athenaeum: Museum of Architecture and Design

COUTURE — Vessel sink



VCR 821A inch 21 x 15 x 5 mm 533 x 381 x 107

O/F DUAL

COUTURE — Bathtub >

BCR 01-L



WETMAR BIO T

CUBE

THE CUBE COLLECTION

Bathtubs

Lavatories

Vessel sinks



THE CUBE COLLECTION

Keyword: versatility

The bathtubs come in models that are either perfectly rectangular or slightly tapered, and are either freestanding, mounted on a base or on legs.

They can be adapted to any bathroom configuration, with installation in the centre of the room, against a wall, in a corner, recessed against 3 walls, or in a sunken design. The edges extend up to a width of 7 in. (17.5 cm).

The sleek design of the lavatories and the vessel sinks represent a modern version of the stone washbasins still used in the French countryside.

Available in True High Gloss™ and Matte finishes

Made of



CUBE — Bathtubs



BC 01 inch 72 x 40 x 24 mm 1829 x 1016 x 610

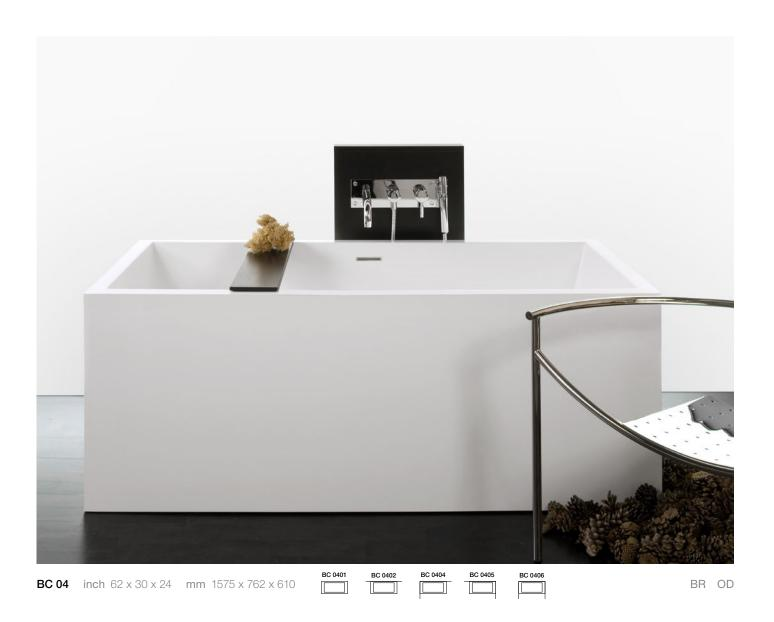
BC 0101

BC 0102

BC 0104

BC 0106


BR OD



COL-WALL-2 inch 18 x 5 x 35,25 mm 457 x 127 x 895

column for wall-mounted faucets see Furniture catalogue

CUBE — Bathtubs



drop-in bathtub



CUBE — Bathtubs



BC 0801 inch $60 \times 30 \times 22.5$ mm $1524 \times 762 \times 572$

BC 0801



feet in WETMAR BiO ™, white or dark brown

BR OD





BC 0803 inch 60 x 30 x 24 mm 1524 x 762 x 610


BC 0803

BR OD

COL-WALL-2 inch 18 x 5 x 35,25 mm 457 x 127 x 895

column for wall-mounted faucets see Furniture catalogue

CUBE — Bathtubs




drop-in bathtub: apron not included




CUBE COLLECTION – 145

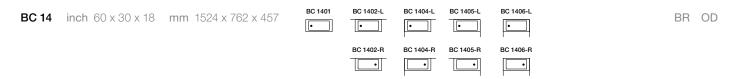
CUBE — Bathtubs



Bathtub/Shower: can be used as a bathtub/shower combination



Bathtub/Shower: can be used as a bathtub/shower combination

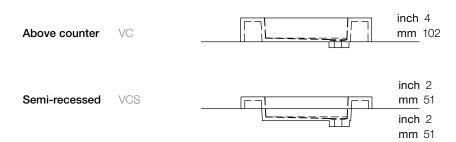


Bathtub/Shower: can be used as a bathtub/shower combination





Detail: integrated overflow option

















FLOATING SINK SYSTEM

Available with or without stainless steel decorative trim

See p.235 for details

































VCS 48 inch 48 x 22 x 2 mm 1219 x 559 x 51 O/F Holes BR Float



VC 48C inch 48 x 22 x 4 mm 1219 x 559 x 102 O/F Holes Float



VCS 48C inch 48 x 22 x 2 mm 1219 x 559 x 51 O/F Holes Float



VC 48L inch 48 x 22 x 4 mm 1219 x 559 x 102 O/F Holes Float



VCS 48L inch 48 x 22 x 2 O/F Holes Float mm 1219 x 559 x 51







O/F Holes Float













FLOATING SINK SYSTEM

Available with or without stainless steel decorative trim

See p.235 for details
































inch 72 x 22 x 2 mm 1829 x 559 x 51 O/F Holes Float

CUBE — Lavatories/Metro Series





mm 457 x 457 x 102

O/F Holes



VCMS 18 inch 18 x 18 x 2

mm 457 x 457 x 51

O/F Holes



VCM 20

inch 20 x 18 x 4

mm 508 x 457 x 102

O/F Holes Float



VCMS 20 inch 20 x 18 x 2

mm 508 x 457 x 51

O/F Holes Float



VCM 24

inch 24 x 18 x 4

mm 610 x 457 x 102

O/F Holes Float VCMS 24 inch 24 x 18 x 2



mm 610 x 457 x 51

O/F Holes Float



FLOATING SINK SYSTEM

Available with or without stainless steel decorative trim

See p.235 for details









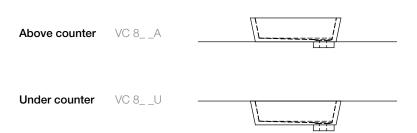






CUBE — Vessel sinks





CUBE — Vessel sinks / Above counter





mm 552 x 381 x 108

O/F

VC 821A

inch 21 3/4 x 15 x 4 1/4









CUBE — Vessel sinks / Under counter

Countertop shown for illustration purpose, not a WETSTYLE product





inch 15 x 15 x 4 1/4

mm 381 x 381 x 108

O/F



VC 821U inch 21 3/4 x 15 x 4 1/4

mm 552 x 381 x 108



VC 836U

inch 36 x 15 x 4 1/4

mm 914 x 381 x 108



VC 842U

inch 42 x 15 x 4 1/4





VC 848U

inch 48 x 15 x 4 1/4

mm 1219 x 381 x 108

O/F BR



VC 854U

inch 54 x 15 x 4 1/4

mm 1372 x 381 x 108

O/F BR

WETMAR BIO T



THE BE COLLECTION

Bathtubs

Vessel sinks



THE BE COLLECTION

Design: Patrick Messier Keyword: Nature

A new attitude, inspired by ecology, is emerging. We yearn for a return to our origins, rediscovering simple pleasures and natural beauty. The Be collection expresses that desire through shapes Nature herself could have created.

The freestanding bathtub and vessel sinks imitate a shell of exotic fruits filled with rainwater, an impression that is enhanced by a peaked seam and fluid curves. Be provides grounds for dreams that evoke memories of nutshells sailing on childhood streams.

Contemporary design infused with organic shape—simple and sinuous.

Restore, rejuvenate, relax-Be.

All items come in True High Gloss $^{\!\mathsf{TM}}\!,$ Matte and Dual finishes.











BBE 01 inch 66 x 34 x 22 mm 1676 x 864 x 559 BBE 01-L BBE 01-R OD BR Dual



Wood shelf available in our various oak, walnut and premium finishes







BBE 02 inch 65 x 34 1/2 x 22 mm 1651 x 869 x 559

BBE 02-L BBE 02-R

OD BR





VBE 821A inch 21 1/2 x 15 1/2 x 5 mm 546 x 394 x 127





VBE 836A inch 36 x 15 1/2 x 5 mm 914 x 394 x 127

O/F DUAL

WETMAR BIO T



THE OVE COLLECTION

Bathtubs

Lavatories

Vessel sinks



THE OVE COLLECTION

Keyword: sensuality

Oval-shaped with narrow or wide edges, the bathtubs are like personal cocoons, sanctuaries from the outside world, guaranteed to alleviate your stress and wash away your worries.

Designed to be aesthetically pleasing from all angles, OVE models are ideal for bathrooms that open into adjoining bedrooms.

The lavatories and the vessel sinks come in round, elliptical or rectangular models with oval interior basins, for single or double use.

Available in Apollo White True High Gloss $^{\text{TM}}$ or Matte, Matte Black or Matte Grey finish.

Made of



OVE — Bathtubs





BOV 03 inch 72 x 36 x 22 mm 1829 x 914 x 559



OVE Freestanding Bathtub in Matte Black BOV04-SB-MBL



BOV 04-59 inch 59 1/4 x 30 x 24 3/4 mm 1829 x 914 x 619

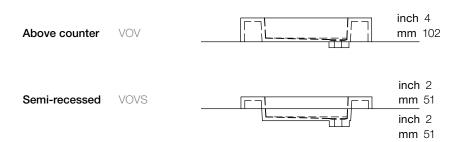
 \bigcirc




OVE — Lavatories



Detail: integrated overflow option







VOVS 24 inch 24 x 22 x 2 mm 610 x 559 x 51

O/F Holes Float



VOV 36 inch 36 x 22 x 4 mm 914 x 559 x 102



VOVS 36 inch $36 \times 22 \times 2$ mm $914 \times 559 \times 51$

O/F Holes Float



VOV 48 inch 48 x 22 x 4 mm 1219 x 559 x 102

O/F Holes BR Float



VOVS 48 inch 48 x 22 x 2 mm 1219 x 559 x 51

O/F Holes BR Float



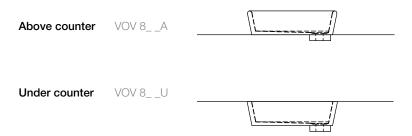



VOVS 48C inch $48 \times 22 \times 2$ mm $1219 \times 559 \times 51$

O/F Holes Float










VOV 815A inch 15 x 15 x 4 mm 381 x 381 x 102



VOV 821A inch 21 1/2 x 15 x 4 mm 546 x 381 x 102



VOV 836A inch 36 x 15 x 4 mm 914 x 381 x 102



VOV 848A inch 48 x 15 x 4 mm 1219 x 381 x 102


O/F BR

OVE — Vessel sinks / Under Counter

Countertop shown for illustration purpose, not a WETSTYLE product




VOV 815U inch 15 3/16 x 15 3/16 x 4 mm 386 x 386 x 102



VOVS 821U inch 21 11/16 x 15 x 4 mm 551 x 386 x 102



VOV 836U inch 36 3/16 x 15 3/16 x 4 mm 919 x 385 x 102



VOVS 848U inch 48 3/8 x 15 3/16 x 4 mm 1224 x 386 x 102

O/F BR

WETMAR BIO T

CLOUD

THE CLOUD COLLECTION

Bathtubs



THE CLOUD COLLECTION

Design: Wetstyle Design Lab

Keyword: Transition

The Cloud bath lives somewhere between the past and present; its flared shape evokes a vintage feel, while its flowing lines and solidity are rooted in the contemporary, making it the perfect match for transitional tastes.

A gently curved base gives this bathtub a distinctive style; a simple rounded base can be substituted for a more traditional look.

Cloud is handcrafted in WETMAR BiO^{TM} , a robust, non-slip, thermoinsulating eco-material. Available in True High GlossTM or Matte finish.

Made of



Cloud — Bathtub



BCL 01 inch 62 x 29 7/8 x 20 7/16 mm 1575 x 759 x 519

OD

Two options:







Cloud with base BCLB 01



WETMAR BIO T



THE WAVE COLLECTION

Bathtub



THE WAVE COLLECTION

Design: Wetstyle Design Lab

Keyword: Fluidity

The Wave bath reflects the movement of the ocean and blends harmoniously with any bathroom. Its unique form adds a sense of style, softness and originality to the room. Comfort remains paramount, thanks to the high-back design of the tub, making it perfect for reading or relaxing.

Less than 58 inches long, Wave is a freestanding model that can easily fit in standard bathrooms measuring 5×8 feet.

Wave is handcrafted in WETMAR BiO $^{\text{TM}}$, a robust, non-slip, thermoinsulating eco-material. Available in True High Gloss $^{\text{TM}}$ or Matte finish.

Made of









BWA 01 inch 57 5/8 x 26 1/4 x 20 5/8 mm 1470 x 667 x 524



WETMAR BIO T

STRAIGHT

THE STRAIGHT COLLECTION

Bathtub



THE STRAIGHT COLLECTION

Design: Wetstyle Design Lab

Keyword: Simplicity

The Straight bath evokes simplicity, softness and purity, thanks to its sleek lines and rounded edges. These elements come together to create a sensation of lightness, as if Straight were born to become one with its surroundings.

Straight's dimensions are ideal for small spaces and its rectangular, contemporary look, softened by its curves, lends an elegant feel to today's bathrooms. The bathtub's subtly inset base adds an extra touch of refinement.

Straight is handcrafted in WETMAR BiO^{TM} , a robust, non-slip, thermoinsulating eco-material available in True High GlossTM or Matte finish.

Made of







Straight — Bathtub



BST 01 inch 58 15/16 x 27 15/16 x 21 1/16 mm 1497 x 710 x 535



WETMAR BIO T



THE DÉCO COLLECTION

Lavatories



THE DÉCO COLLECTION

Design: Joël Dupras, Pierre Bélanger and WETSTYLE Design Lab Keyword: Elegance

The sleek look and rounded corners of Déco washbasin's interior create a sense of gentle tranquility while washing up.

Although these sinks are part of the Déco collection, they can be ordered separately. Their unique design allows the drain to be recessed for a more polished look. They are available in two thicknesses, two inches (S) or ultra thin (XS), and come in True High Gloss $^{\text{TM}}$ or Matte finish.

Déco washbasins are handcrafted in WETMAR BiO $^{\text{TM}}$, a durable, easy-to-clean eco-material.

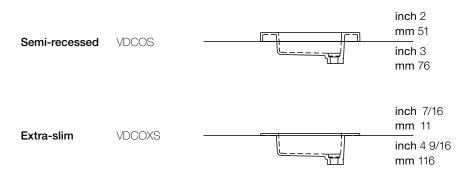
Made of







VDCOXS 60 Detail: Satin Brass overflow



DÉCO — Lavatories





VDCOS 24 inch 24 1/8 x 22 1/16 x 2 mm 612 x 561 x 51







VDCOS 30 inch 30 1/8 x 22 1/16 x 2 mm 765 x 561 x 51







VDCOXS 30 inch 30 $1/8 \times 22 \ 1/16 \times 7/16$ mm $765 \times 561 \times 11$ O/F Holes



VDCOS 36 inch 36 1/8 x 22 1/16 x 2 mm 917 x 561 x 51



VDCOS 48-C inch 48 1/8 x 22 1/16 x 2 mm 1222 x 561 x 51 O/F Hole



VDCOXS 48-C inch 48 1/8 x 22 1/16 x 7/16 mm 1222 x 561 x 11 O/F Hole



VDCOS 48 inch 48 1/8 x 22 1/16 x 2 mm 1222 x 561 x 51 O/F Holes



VDCOXS 48 inch 48 1/8 x 22 1/16 x 7/16 mm 1222 x 561 x 11 O/F Holes



VDCOS 60 inch 60 1/8 x 22 1/16 x 2 mm 1527 x 561 x 51 O/F Holes



VDCOXS 60 inch 60 1/8 x 22 1/16 x 7/16 mm 1527 x 561 x 11 O/F Holes

IMPORTANT

The Déco washbasins have recessed drain holes. For a perfect look, we strongly recommend using the following WETSTYLE pop-up drain models: DS02RF (no overflow) or DS02RF-O (with overflow).

WETMAR BIO T

ELEMENT

THE ELEMENT COLLECTION

Lavatories



THE ELEMENT COLLECTION

Design: Joël Dupras, Pierre Bélanger and WETSTYLE Design Lab Keyword: Harmonious

In perfect harmony with the surrounding countertop, the Element inner washbasin features a fluid rim and rounded inner corners in contrast to rectangular outer edges.


Although these wasbasins are also part of the Element Raffiné furniture collection, they can be ordered separately. They come in an ultra-thin version (XS) for a slimline effect. Available in True High Gloss™ or Matte finish to suit all tastes and styles.

Element washbasins are handcrafted in WETMAR BiO $^{\text{TM}}$, an eco-friendly material that is durable and easy to clean.

Made of



Element — Lavatory



Vanity Ellement Raffiné Mozambique

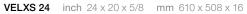
Detail: extra-slim profile, 5/8" thick





Element — Lavatory







VELXS 30 inch 30 x 20 x 5/8 mm 762 x 508 x 16









VELXS 39 inch 39 x 20 x 5/8 mm 991 x 508 x 16











VELXS 72 inch 72 x 20 x 5/8 mm 1829 x 508 x 16

O/F Holes

WETMAR BIO T

FLOATING SINK

THE FLOATING SINK SYSTEM

Bracket system only
Bracket system with decorative trim



THE FLOATING SINK

BRACKET SYSTEM

Keyword: Purist

We believe true relaxation is only attained in a clutter-free environment. The WETSTYLE FLOATING SINK BRACKET SYSTEM enables WETSTYLE lavatory style sinks to be wall mounted, precluding the need for a vanity or full console. Exceptionally strong yet easy to install, this pure stainless steel system allows the sink to float free of all external distraction. With or without decorative stainless steel trim.

THE FLOATING SINK BRACKET SYSTEM - Bracket system



Bracket system only & ADA-compliant

Features:

- Bracket system made of pure stainless steel
- Match with 4" height Cube, Cube Metro and Ove lavatories (VC, VCM and VOV series)

Shown in picture:

Mirror from C collection C 1958M

Lavatory VC 60 True High Gloss™

Bracket WM 6022

Decorative bottle trap DBT 01R-PC

THE FLOATING SINK BRACKET SYSTEM — Bracket system with decorative trim



Bracket system and decorative trim



Features:

- Bracket system and decorative trim are made of pure stainless steel
- Decorative trim finishes: mirror (M) or brushed (B)
- Match with 2" height semi-recessed Cube and Ove lavatories (VCS and VOVS series)





FURNITURE

COMPLE MENTS

Shower bench and seats
Shampoo holder
Head/back rest and Head pillow
Round platter






COMPLEMENTS — Cube bench



Cube bench STC 14FS-M-5

COMPLEMENTS — Cube wall-mounted seat - Small





Cube seat - Small STC 14WM-M-5 white

open Cube seat - Small STC 14WM-M-5 white

closed

Also available: grey seat





ADA-compliant

COMPLEMENTS — Shampoo holder



Shampoo holder NC 14 True High GlossTM inch $14 \times 14 \times 3 \frac{1}{2}$ mm $356 \times 356 \times 89$



COMPLEMENTS — Head/back rest



Head/back rest HBR 25-2 black

Head/back rest HBR 25-5 white

Features

- Installation: Cube bathtub collection (except BC 12 and BC 14 models), suction cups on the back
- Material: PVC

${\tt COMPLEMENTS-Head\ pillow}$



Head pillow HP 01-5 white

Features

- Installation: all WETSTYLE bathtubs
- Material: soft self-adhesive polyurethane gel, adapts to the form of the bathtub

COMPLEMENTS — Round platter



Round platter RP 1134 True High Gloss™

Features

- Installation: Cube bathtubs BC 02, BC 03, BC 04
- Material: WETMAR BiO™, True High Gloss™ or Matte

Award





DBT 01R Decorative Bottle trap

Available in:

- Polished chrome
- Brushed nickel
- Satin brass
- Matte black

WETMAR BIO T

Specifications

Complements

CUBE WALL-MOUNTED SEAT - Small

STC 14 WM

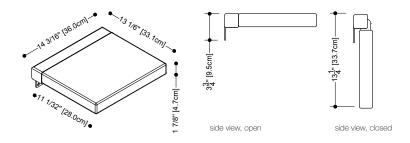
Cube Wall-mounted Seat - STC 14 WM

inch 14 3/16 length x 13 depth x 1 7/8 height

cm 36 x 33 x 4.7

Features:

- Installation: wall-mounted (requires wall reinforcement)
- Materiel finish: base stainless steel, mirror (M) or brushed (B) seat - soft polyurethane foam, white (5) or grey (6)
- Water-resistant
- Weight: lb 12.3 kg 5.6
- Weight rating: supports up to 285 lb 130 kg



CUBE WALL-MOUNTED SEAT - Large

STC 24 WM

Cube Wall-mounted Seat - STC 24 WM

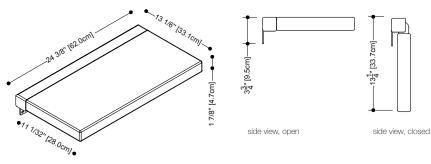
inch 24 length x 13 depth x 1 7/8 height

cm 61 x 33 x 4.7



Features:

- Installation: wall-mounted (requires wall reinforcement)
- Materiel finish: base stainless steel, mirror (M) seat - soft polyurethane foam, white (5) or grey (6)
- Water-resistant
- Weight: lb 22 kg 10
- Weight rating: supports up to 400 lb 180 kg



CUBE BENCH STC 14 FS

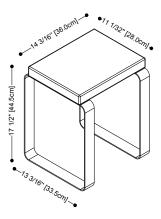
Cube Bench - STC 14 FS

inch 14 3/16 length x 13 depth x 17 1/2 height

cm 36 x 33 x 44.5

Features:

- Installation: freestanding
- Materiel finish: base stainless steel, mirror (M) or brushed (B) seat - soft polyurethane foam, white (5)
- Water-resistant
- Weight: lb 17.6 kg 8



SHAMPOO HOLDER

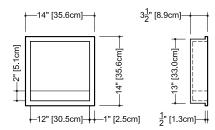
NC 14

Shampoo Holder - NC 14

inch 14 x 14 mm 356 x 356

Features:

- Included: 1 plexiglas shelf
- Materiel finish: WETMAR BiO™, True High Gloss™ or Matte finish
- Weight: lb 9 kg 4



DRAINS AND OVERFLOWS: NEW FINISHES

To complement WetStyle and new Wetmar finishes we are introducing three new combinations to overflow trims and pop-up drains.



Polished Chrome #PC



Brushed Nickel #BN



Satin Brass #SB



Matte Black #MB



White drain with no trim overflow #WHNT



No Trim overflow and choice of drain finish #PCNT, BNNT, SBNT, MBNT



Matte Black #MBL (Drain Cap Made of wetmar BIO™)



Matte Grey drain with Matte Black Trim overflow #MGRMB



Matte Grey drain and No trim overflow #MGRNT



WETMAR BiO™ FINISHES







White Matte #MA

Black Matte #MBL

Grey Matte #MGR



White True High Gloss™ #GA



White Dual #DA
True High Gloss™ interior and Matte exterior

