



Bathtubs

BBE 01

BE COLLECTION

Design Patrick Messier





WETSTYLE.COM 1-888-536-9001 | Montréal, Canada Page 1



FEATURES

Handcrafted in Montreal, Canada

Two back rest inclines: seated and reclined,

Integrated overflow

Soft toe touch drain

Plug & Bathe drain connection for quick install

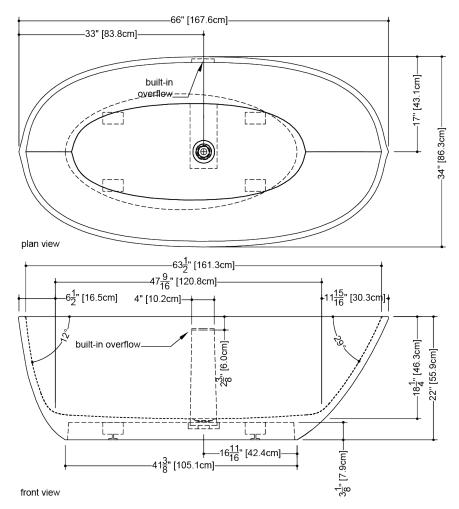
Wood bridge in Wenge shade included

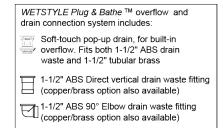
TECHNICAL DETAILS

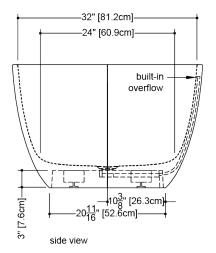
Width: 34"Length: 66"

• Height: 22"

• Weight: 177 lbs / 80 kg







BBE01

WETSTYLE cannot be held responsible for any technical errors and reserves the right to make revisions without notice. Approximate measurement. The manufacturer accepts ¼" (6.35mm) variance.

WETSTYLE.COM 1-888-536-9001 | Montréal, Canada Page 2



AVAILABLE CONFIGURATIONS



Freestanding Left

Freestanding Right

OPTIONS

Model

- BBE01 Freestanding Left
- BBE01 Freestanding Right

Drain Overflow Trim Finish

- Brushed Nickel Drain No Trim Overflow (#BNNT)
- Brushed Nickel Drain and Overflow (#BN)
- Matte Black Drain No Trim Overflow (#MBNT)
- Matte Black Drain and Overflow (#MB)
- Polished Chrome Drain No Trim Overflow (#PCNT)
- Polished Chrome Drain and Overflow (#PC)
- Satin Brass Drain No Trim Overflow (#SBNT)
- Satin Brass Drain and Overflow (#SB)

WETMAR BIO Finish

- White Dual (#DA)
- White Matte (#MA)
- White True High Gloss (#GA)

Plumbing Connection

- Copper/Brass Connection local code dependant (#COP)
- Standard ABS Connection

CODES/STANDARDS APPLICABLES

IAPMO-ANSI Z124.1 IAPMO-ANSI Z124.3 CSA B 45.0 CSA B 45.4 Mass Board Approved

FAUCET AREA RECOMMENDED

Wall-mounted or floor-mounted

WETSTYLE.COM 1-888-536-9001 | Montréal, Canada Page 3