




# Sinks

## CUBE COLLECTION

## Design Wetstyle Design Lab







## **FEATURES**

Handcrafted in Montreal, Canada

Installation type: above-counter

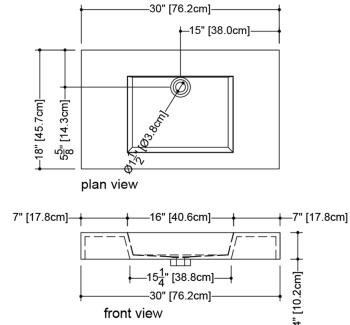
Available with or without overflow

Overflow trim finish options: polished chrome, brushed nickel, matte black, satin brass or no metallic trim

Faucet hole options: 1 hole (for mono faucet), 3 holes (for widespread faucet) or no hole (for wall-mounted faucet)

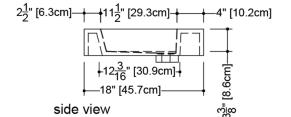
# **TECHNICAL DETAILS**

- Width: 18"
- Length: 30"
- Height: 4"
- Weight: 23 lbs / 10 kg



front view

**VCM 30** 



WETSTYLE cannot be held responsible for any technical errors and reserves the right to make revisions without notice. Approximate measurement. The manufacturer accepts 1/4" (6.35mm) variance.



# **OPTIONS**

#### Model

• VCM30

#### Overflow

- No Overflow
- With Overflow Brushed Nickel (#BN)
- With Overflow Matte Black (#MB)
- With Overflow No Trim (#NT)
- With Overflow Polished Chrome (#PC)
- With Overflow Satin Brass (#SB)

# **CODES/STANDARDS APPLICABLES**

IAPMO-ANSI Z124.1 IAPMO-ANSI Z124.3 CSA B 45.0 CSA B 45.4 Mass Board Approved

### WETMAR BiO Finish

- White Matte (#MA)
- White True High Gloss (#GA)

## Faucet Hole Drilling

- No Faucet Hole
- One Hole for Mono Faucet (#1)
- Three Holes for Widespread Faucet (#8)



## **NOTES**

**IMPORTANT - FOR FLOATING SINK INSTALLATION:** Bracket and/or decorative trim must be ordered at the same time as the lavatory.