

Sinks

CUBE COLLECTION

Design Wetstyle Design Lab





FEATURES

Handcrafted in Montreal, Canada

Installation type: above-counter

Available with or without overflow

Overflow trim finish options: polished chrome, brushed nickel, matte black, satin brass or no metallic trim

Faucet hole options: 1 hole (for mono faucet), 3 holes (for widespread

faucet) or no hole (for wall-mounted faucet)

TECHNICAL DETAILS

- Width: 22"
- Length: 60.25"
- Height: 2"
- Weight: 42 lbs / 19 kg

-4" [10.2cm]

-14" [35.6cm]

–14<u>13</u>" [37.7cm]-

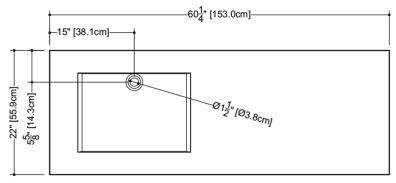
-22" [55.9cm]

side view

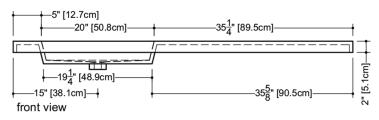
4" [10.2cm]

" [5.1cm] + 2" [5.1cm] -

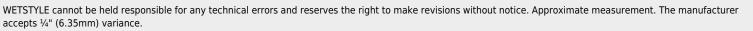
2



plan view



VCS 60L





OPTIONS

Model

• VCS60L

Overflow

- No Overflow
- With Overflow Brushed Nickel (#BN)
- With Overflow Matte Black (#MB)
- With Overflow No Trim (#NT)
- With Overflow Polished Chrome (#PC)
- With Overflow Satin Brass (#SB)

CODES/STANDARDS APPLICABLES

IAPMO-ANSI Z124.1 IAPMO-ANSI Z124.3 CSA B 45.0 CSA B 45.4 Mass Board Approved

WETMAR BiO Finish

- White Matte (#MA)
- White True High Gloss (#GA)

Faucet Hole Drilling

- No Faucet Hole
- One Hole for Mono Faucet (#1)
- Three Holes for Widespread Faucet (#8)



NOTES

IMPORTANT - FOR FLOATING SINK INSTALLATION: Bracket and/or decorative trim must be ordered at the same time as the lavatory.